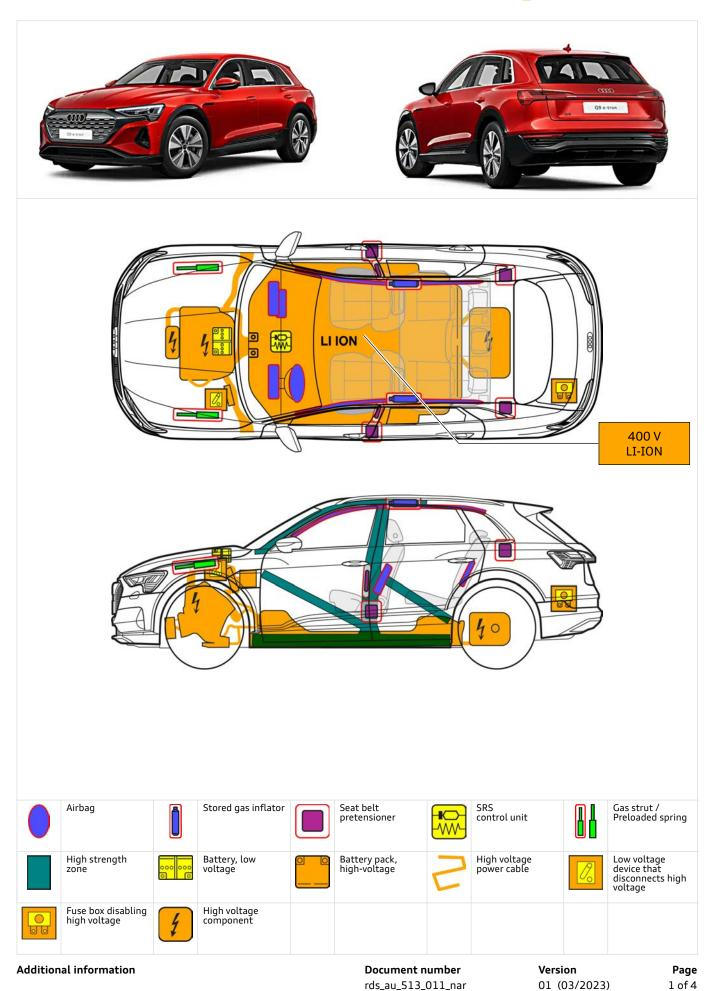


WW Audi Q8 / SQ8 e-tron SUV incl. Sportback, as of 2023



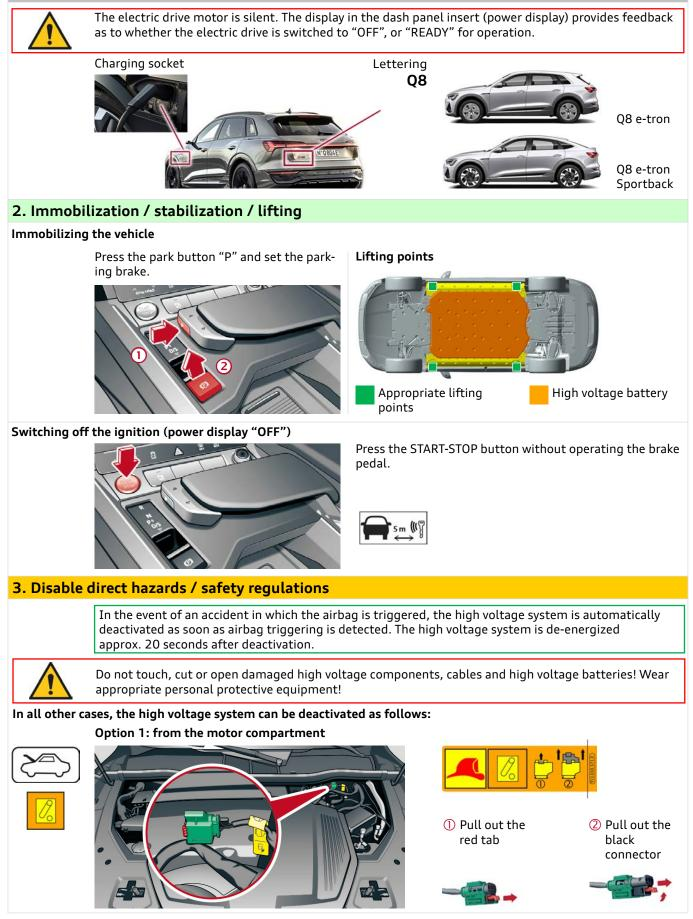




) Audi Q8 / SQ8 e-tron

SUV incl. Sportback, as of 2023

1. Identification / recognition



Additional information

Document number rds_au_513_011_nar **Version** 01 (03/2023) Page 2 of 4



Audi Q8 / SQ8 e-tron

SUV incl. Sportback, as of 2023



Option 2: (fuse in the boot) Lift the floor





Remove the flap





Pull out the fuse

Disconnecting the 12-volt vehicle battery




The 12-volt battery is located at the front of the vehicle under the plenum chamber cover.

The battery's earth cable is screwed to the body on the front panel of the plenum chamber. Here, the battery's earth connection (negative terminal) can be disconnected from the body contact point.

Disconnecting from the charging station (manual release of charging connector)







Disconnect the charging connector

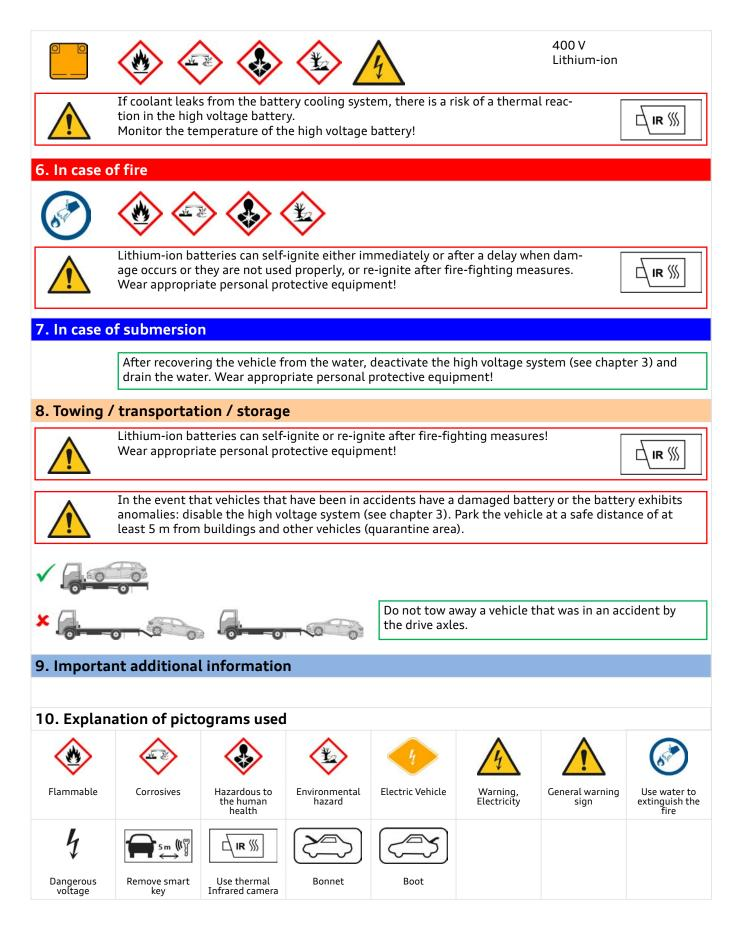


4. Access to the occupants **Glass types:** (1) (2) Laminated glass ② Tempered glass ③ Optional side windows Laminated glass 5. Stored energy / liquids / gases / solids 12 V



颜 🗛 Audi Q8 / SQ8 e-tron

SUV incl. Sportback, as of 2023



Document number rds_au_513_011_nar